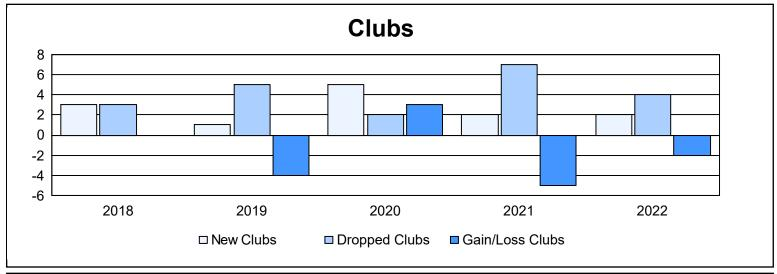
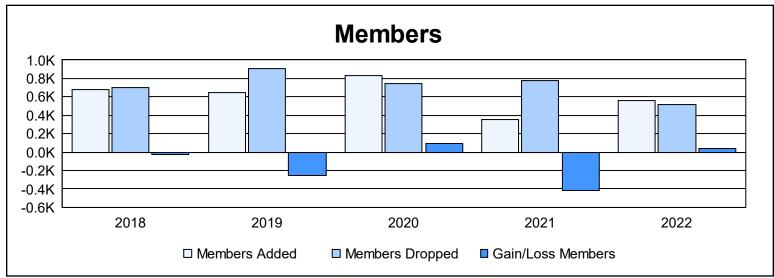
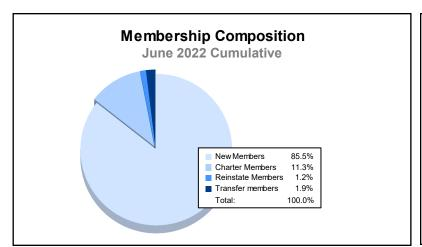
District 330 A

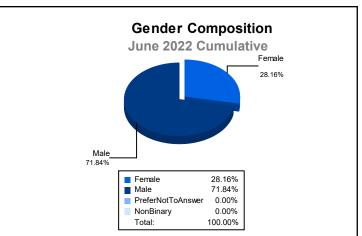
As of June 2022 Cumulative

Year	New Clubs	Dropped Clubs	Gain/ Loss Clubs	New Members	Charter Members	Reinstate Members	Transfer Members	Total Member Added	Total Members Dropped	Gain/ Loss Members
2017-2018	3	3	0	561	62	36	18	677	700	-23
2018-2019	1	5	-4	542	30	11	66	649	908	-259
2019-2020	5	2	3	639	127	46	23	835	745	90
2020-2021	2	7	-5	276	55	10	11	352	774	-422
2021-2022	2	4	-2	483	64	7	11	565	521	44
Average	3	4	-2	500	68	22	26	616	730	-114









MBR0065 Page 2 of 2 9/12/2022 2:34:56PM